



OKLAHOMA HORSE RACING COMMISSION AUDIT REPORT OF GAMING OPERATIONS WILL ROGERS DOWNS AND REMINGTON PARK

Contract Audit

June 2023

Cindy Byrd, CPA
State Auditor & Inspector

OKLAHOMA HORSE RACING COMMISSION AUDIT REPORT OF GAMING OPERATIONS WILL ROGERS DOWNS AND REMINGTON PARK JUNE 2023



Cindy Byrd, CPA | State Auditor & Inspector

2300 N. Lincoln Blvd., Room 123, Oklahoma City, OK 73105 | 405.521.3495 | www.sai.ok.gov

July 13, 2023

TO THE MEMBERS OF THE OKLAHOMA HORSE RACING COMMISSION

Transmitted herewith is the Audit Report of Gaming Operations for Will Rogers Downs and Remington Park for the month of June 2023. The report is the result of our monitoring and data accumulation in accordance with the State Auditor and Inspector's contract with the Oklahoma Horse Racing Commission (OHRC) and Title 3A of the Oklahoma Statutes for Gaming.

The goal of the State Auditor and Inspector is to promote accountability and fiscal integrity in state and local government. Maintaining our independence as we provide this service to the taxpayers of Oklahoma is of utmost importance.

We wish to take this opportunity to express our appreciation for the assistance and cooperation extended to our Office during our engagement.

Sincerely,

CINDY BYRD, CPA

OKLAHOMA STATE AUDITOR & INSPECTOR

TABLE OF CONTENTS

	PAGE
STATE AUDITOR AND INSPECTOR LETTER	4
TOTAL GAMING REVENUE	5
COMPARISON OF PRIOR MONTH AND PRIOR YEAR	6
YEAR TO DATE GAMING TOTALS	7
WILL ROGERS DOWNS REVENUE	8
REMINGTON PARK REVENUE	9
PRIOR TWELVE MONTH GRAPH	10



Cindy Byrd, CPA | State Auditor & Inspector

2300 N. Lincoln Blvd., Room 123, Oklahoma City, OK 73105 | 405.521.3495 | www.sai.ok.gov

TO THE MEMBERS OF THE OKLAHOMA HORSE RACING COMMISSION

We performed an audit in accordance with the OHRC Gaming Contract and Title 3A of the Oklahoma Statutes for Gaming. The information presented in this report is derived from gaming data obtained from the gaming vendors and licensees located at Will Rogers Downs and Remington Park for the month of June 2023.

Because our procedures do not constitute an audit conducted in accordance with generally accepted auditing standards, we do not express such an opinion on the information. This report relates only to this information and does not extend to any financial statements of the racetracks or racinos.

In planning and performing these procedures, we considered the internal control structure of the gaming departments; however, our procedures were substantially less in scope than the procedures we would have applied if we had been engaged to express an opinion on the internal controls. Accordingly, we do not express an opinion on their internal control structure.

Sincerely,

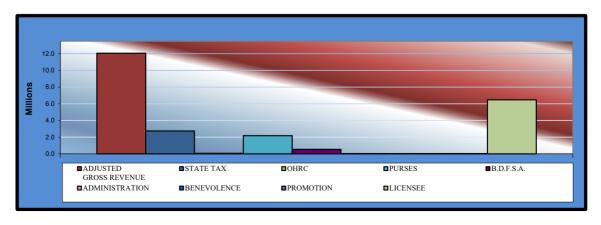
CINDY BYRD, CPA

OKLAHOMA STATE AUDITOR & INSPECTOR

July 13, 2023

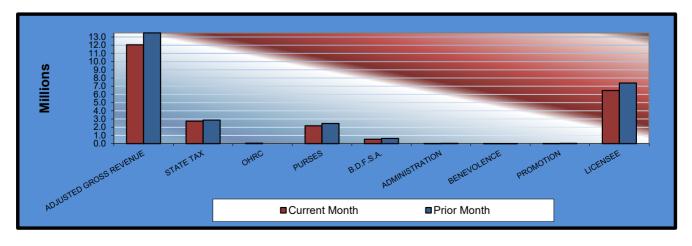
Gaming at Oklahoma Horse Racing Tracks Will Rogers Downs and Remington Park Total Gaming Revenue June 2023

		WILL ROGERS	REMINGTON
	<u>TOTAL</u>	DOWNS	PARK
Gaming Days This Month	60	30	30
Adjusted Gross Revenue	\$12,053,832.32	\$1,830,986.70	\$10,222,845.62
State Tax			
General Revenue Fund	328,657.21	21,971.84	306,685.37
Education Reform	2,410,152.87	161,126.83	2,249,026.04
Oklahoma Horse Racing Commission	60,269.16	9,154.94	51,114.22
Purse Fund			
<u>Purses</u>			
Thoroughbred	1,136,405.11	220,885.40	915,519.71
Quarterhorse	923,835.91	202,224.39	721,611.52
Paint & Appaloosa	110,609.48	22,469.38	88,140.10
Breeding Development Fund			
Special Account			
Thoroughbred	219,998.15	26,658.58	193,339.57
Quarterhorse	296,927.04	20,565.19	276,361.85
Paint & Appaloosa	25,030.85	2,285.02	22,745.83
<u>Administration</u>			
Thoroughbred	13,911.84	2,538.92	11,372.92
Quarterhorse	12,520.64	2,285.02	10,235.62
Paint & Appaloosa	1,391.18	253.89	1,137.29
<u>Benevolence</u>			
Thoroughbred	6,955.91	1,269.45	5,686.46
Quarterhorse	6,260.32	1,142.51	5,117.81
Paint & Appaloosa	695.60	126.95	568.65
<u>Promotions</u>			
Thoroughbred	13,911.84	2,538.92	11,372.92
Quarterhorse	12,520.64	2,285.02	10,235.62
Paint & Appaloosa	1,391.18	253.89	1,137.29
Licensee	\$6,472,387.39	\$1,130,950.56	\$5,341,436.83



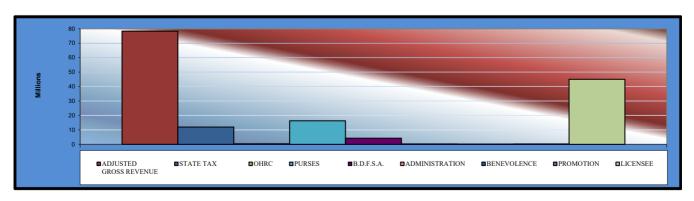
Gaming at Oklahoma Horse Racing Tracks Will Rogers Downs and Remington Park Comparison of Prior Month and Prior Year June 2023

	TOTAL	PRIOR MONTH	% CHANGE	June 2022	% CHANGE
Gaming Days	60	62	-3.23%	60	0.00%
Adjusted Gross Revenue	\$12,053,832.32	\$13,497,979.42	-10.70%	\$11,925,049.46	1.08%
State Tax					
General Revenue Fund	328,657.21	345,152.05	-4.78%	329,580.85	-0.28%
Education Reform	2,410,152.87	2,531,114.99	-4.78%	2,416,926.26	-0.28%
Oklahoma Horse Racing					
Commission	60,269.16	67,489.90	-10.70%	59,625.26	1.08%
Purse Fund					
Purses					
Thoroughbred	1,136,405.11	1,287,959.24	-11.77%	1,118,260.22	1.62%
Quarterhorse	923.835.91	1,039,150.60	-11.10%	905,659.91	2.01%
Paint & Appaloosa	110,609.48	125,022.87	-11.53%	108,696.75	1.76%
Breeding Development Fund	7,	-,-		,	
Special Account					
Thoroughbred	219,998.15	254,945.88	-13.71%	218,919.86	0.49%
Quarterhorse	296,927.04	349,464.02	-15.03%	297,802.17	-0.29%
Paint & Appaloosa	25,030.85	29,267.66	-14.48%	25,021.26	0.04%
Administration Administration	,	•		,	
Thoroughbred	13,911.84	15,824.67	-12.09%	13,714.67	1.44%
Quarterhorse	12,520.64	14,242.19	-12.09%	12,343.19	1.44%
Paint & Appaloosa	1,391.18	1,582.46	-12.09%	1,371.46	1.44%
Benevolence					
Thoroughbred	6,955.91	7,912.33	-12.09%	6,857.33	1.44%
Quarterhorse	6,260.32	7,121.10	-12.09%	6,171.60	1.44%
Paint & Appaloosa	695.60	791.23	-12.09%	685.74	1.44%
Promotions					
Thoroughbred	13,911.84	15,824.67	-12.09%	13,714.67	1.44%
Quarterhorse	12,520.64	14,242.19	-12.09%	12,343.19	1.44%
Paint & Appaloosa	1,391.18	1,582.46	-12.09%	1,371.46	1.44%
Licensee	\$6,472,387.39	\$7,389,288.91	-12.41%	\$6,375,983.61	1.51%



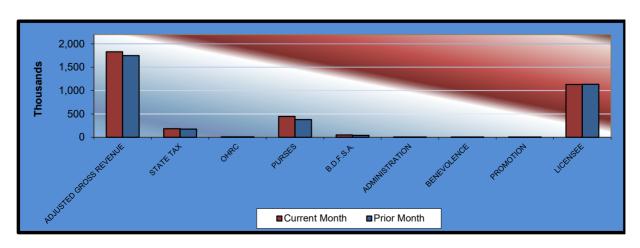
Gaming at Oklahoma Horse Racing Tracks Will Rogers Downs and Remington Park Year to Date Gaming Totals Comparison June 2023

	WILL ROGERS	REMINGTON	2023	2022	%
	DOWNS	PARK	TOTAL	TOTAL	70 CHANGE
Gaming Days This Year	181	181	362	362	0.00%
Adjusted Gross Revenue	\$11,092,266.26	\$67,255,499.12	\$78,347,765.38	\$76,503,728.83	2.41%
State Tax					
General Revenue Fund	133,107.19	1,297,664.98	1,430,772.17	1,376,908.75	3.91%
Education Reform	976,119.43	9,516,209.80	10,492,329.23	10,097,331.10	3.91%
Oklahoma Horse Racing Commission	55,461.34	336,277.50	391,738.84	382,518.64	2.41%
Purse Fund					
<u>Purses</u>					
Thoroughbred	1,217,977.91	7,331,275.30	8,549,253.21	8,380,845.68	2.01%
Quarterhorse	1,115,079.80	5,778,502.10	6,893,581.90	6,759,504.47	1.98%
Paint & Appaloosa	123,897.78	705,806.04	829,703.82	813,433.33	2.00%
Breeding Development Fund					
Special Account					
Thoroughbred	146,997.33	1,548,219.63	1,695,216.96	1,660,604.16	2.08%
Quarterhorse	113,397.94	2,213,043.35	2,326,441.29	2,277,800.39	2.14%
Paint & Appaloosa	12,599.76	182,143.48	194,743.24	190,711.68	2.11%
<u>Administration</u>					
Thoroughbred	13,999.76	91,071.75	105,071.51	102,989.24	2.02%
Quarterhorse	12,599.76	81,964.56	94,564.32	92,690.32	2.02%
Paint & Appaloosa	1,399.97	9,107.16	10,507.13	10,298.91	2.02%
Benevolence					
Thoroughbred	6,999.86	45,535.86	52,535.72	51,494.61	2.02%
Quarterhorse	6,299.88	40,982.28	47,282.16	46,345.16	2.02%
Paint & Appaloosa	699.99	4,553.59	5,253.58	5,149.47	2.02%
<u>Promotions</u>					
Thoroughbred	13,999.76	91,071.75	105,071.51	102,989.24	2.02%
Quarterhorse	12,599.76	81,964.56	94,564.32	92,690.32	2.02%
Paint & Appaloosa	1,399.97	9,107.16	10,507.13	10,298.91	2.02%
Licensee	\$7,127,629.07	\$37,890,998.27	\$45,018,627.34	\$44,049,124.45	2.20%



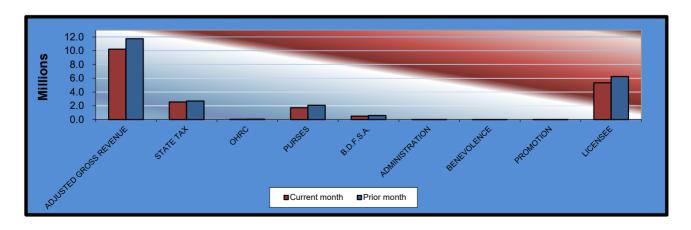
Gaming at Oklahoma Horse Racing Tracks Will Rogers Downs and Remington Park Will Rogers Downs Revenue June 2023

Will Rogers Downs	CURRENT MONTH	PRIOR MONTH	% <u>CHANGE</u>	June 2022	% CHANGE
Gaming Days	30	31	-3.23%	30	0.00%
Adjusted Gross Revenue	\$1,830,986.70	\$1,749,615.27	4.65%	\$1,565,035.01	16.99%
State Tax	04.074.04	00.005.00	4.050/	40.700.40	40.000/
General Revenue Fund Education Reform	21,971.84 161,126.83	20,995.38 153,966.15	4.65% 4.65%	18,780.42 137,723.08	16.99% 16.99%
Oklahoma Horse Racing					
Commission	9,154.94	8,748.08	4.65%	7,825.18	16.99%
Purse Fund					
<u>Purses</u>					
Thoroughbred	220,885.40	188,367.96	17.26%	190,456.18	15.98%
Quarterhorse	202,224.39	172,454.11	17.26%	174,365.91	15.98%
Paint & Appaloosa	22,469.38	19,161.58	17.26%	19,374.00	15.98%
Breeding Development Fund					
Special Account			4= 000/		4= 000/
Thoroughbred	26,658.58	22,734.06	17.26%	22,986.09	15.98%
Quarterhorse	20,565.19	17,537.71	17.26%	17,732.13	15.98%
Paint & Appaloosa	2,285.02	1,948.63	17.26%	1,970.23	15.98%
Administration		0.40=.4=	4= 000/		4= 000/
Thoroughbred	2,538.92	2,165.15	17.26%	2,189.15	15.98%
Quarterhorse	2,285.02	1,948.63	17.26%	1,970.23	15.98%
Paint & Appaloosa	253.89	216.51	17.26%	218.91	15.98%
<u>Benevolence</u>	4 000 45	4 000 57	47.000/	4 00 4 57	45.000/
Thoroughbred	1,269.45	1,082.57	17.26%	1,094.57	15.98%
Quarterhorse	1,142.51	974.32	17.26%	985.12	15.98%
Paint & Appaloosa	126.95	108.26	17.26%	109.46	15.98%
<u>Promotions</u>					
Thoroughbred	2,538.92	2,165.15	17.26%	2,189.15	15.98%
Quarterhorse	2,285.02	1,948.63	17.26%	1,970.23	15.98%
Paint & Appaloosa	253.89	216.51	17.26%	218.91	15.98%
Licensee	\$1,130,950.56	\$1,132,875.88	-0.17%	\$962,876.06	17.46%



Gaming at Oklahoma Horse Racing Tracks Will Rogers Downs and Remington Park Remington Park Revenue June 2023

Remington Park	CURRENT MONTH	PRIOR MONTH	% CHANGE	June 2022	% CHANGE
Gaming Days	30	31	-3.23%	30	0.00%
Adjusted Gross Revenue	\$ 10,222,845.62	\$11,748,364.15	-12.98%	\$10,360,014.45	-1.32%
State Tax					
General Revenue Fund	306,685.37	324,156.67	-5.39%	310,800.43	-1.32%
Education Reform	2,249,026.04	2,377,148.84	-5.39%	2,279,203.18	-1.32%
Oklahoma Horse Racing					
Commission	51,114.22	58,741.82	-12.98%	51,800.08	-1.32%
Purse Fund					
<u>Purses</u>					
Thoroughbred	915,519.71	1,099,591.28	-16.74%	927,804.04	-1.32%
Quarterhorse	721,611.52	866,696.49	-16.74%	731,294.00	-1.32%
Paint & Appaloosa	88,140.10	105,861.29	-16.74%	89,322.75	-1.32%
Breeding Development Fund					
Special Account					
Thoroughbred	193,339.57	232,211.82	-16.74%	195,933.77	-1.32%
Quarterhorse	276,361.85	331,926.31	-16.74%	280,070.04	-1.32%
Paint & Appaloosa	22,745.83	27,319.03	-16.74%	23,051.03	-1.32%
<u>Administration</u>	44.070.00	40.050.50	40.740/	44 505 50	4.000/
Thoroughbred	11,372.92	13,659.52	-16.74% -16.74%	11,525.52	-1.32% -1.32%
Quarterhorse	10,235.62	12,293.56		10,372.96	
Paint & Appaloosa <u>Benevolence</u>	1,137.29	1,365.95	-16.74%	1,152.55	-1.32%
Thoroughbred	5,686.46	6,829.76	-16.74%	5,762.76	-1.32%
Quarterhorse	5,117.81	6.146.78	-16.74%	5,186.48	-1.32%
Paint & Appaloosa	568.65	682.97	-16.74%	576.28	-1.32%
Promotions	000.00	002.01	-10.7470	070.20	-1.0270
Thoroughbred	11,372.92	13,659.52	-16.74%	11,525.52	-1.32%
Quarterhorse	10,235.62	12,293.56	-16.74%	10,372.96	-1.32%
Paint & Appaloosa	1,137.29	1,365.95	-16.74%	1,152.55	-1.32%
Licensee	\$5,341,436.83	\$6,256,413.03	-14.62%	\$5,413,107.55	-1.32%



Gaming at Oklahoma Horse Racing Tracks Will Rogers Downs and Remington Park Prior Twelve Month Graph June 2023

